## Overview

## HPE ProLiant DL380a Gen11

The HPE ProLiant DL380a Gen11 server is a GPU server built for the growing demands of enterprise AI, with the support for 4 double-wide accelerators in a standard 2U 2P form factor. The "a" stands for accelerator optimized, which provides excellent cooling performance for dense GPUs. Powered by the 4th Generation Intel® Xeon® Scalable Processors and cutting-edge GPUs, the HPE ProLiant DL380a Gen11 server can accelerate machine learning, deep learning, AI training and inference workloads, as well as advanced engineering applications or graphic intensive workloads.

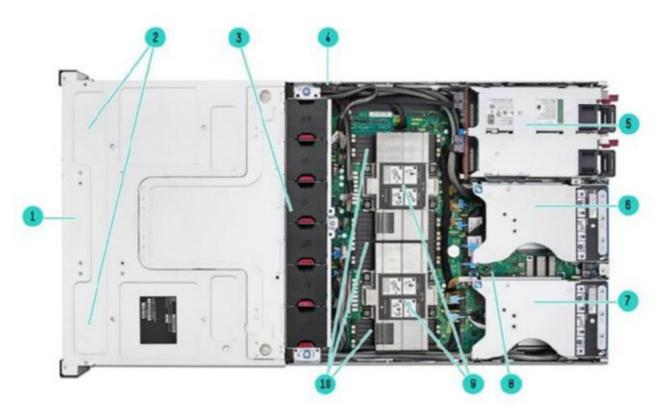


#### Front View - 8SFF drive bay shown

- 1. Quick removal access panel
- 2. Power On/Standby button and system power LED
- 3. Health LED
- 4. iLO front service port
- 5. USB 3.0 port
- 6. NIC status LED

- 7. UID button/LED
- 8. GPU cage 2 (1 or 2 DW or 4 SW GPUs)
- 9. Drive Box 1 (8 SFF or EDSFF drives)
- 10. GPU cage 1 (1 or2 DW or 4 SW GPUs)
- 11. Serial number label pull tab

## Overview




#### **Internal View**

- 1. 8 SFF NVMe or EDSFF drive bay
- 2. GPU cages for 4 double-wide or 8 single-wide GPUs<sup>1</sup>
- 3. 6 hot-plug fans with N+1 redundancy
- 4. Chassis intrusion detection (optional)
- 5. Up to 4 hot-plug, redundant power supplies

Notes: <sup>18</sup> single-wide GPUs support will be available in 2H-2023.

- 6. Secondary Riser
- 7. Primary Riser
- 8. Internal USB 3.0 port
- 9. 2 processors (heatsinks showing)
- 10. DDR5 DIMM slots (support up to 24 DIMMs)

Overview



#### **Rear View**

- 1. Primary Riser. PCIe 5.0 slots (slots 2 & 3)
- 2. Secondary Riser. PCIe 5.0 slots (slots 5 & 6)
- 3.. Power supply 3 and 4 (for GPU auxiliary power)
- 4. Power supply 1 and 2 (for the system board)
- 5. VGA connector

- 6. OCP 3.0 slot 18/OCP2 (optional)
- 7. Optional serial port
- 8. Dedicated iLO management port
- 9. 2 USB 3.0 ports
- 10. OCP 3.0 slot 17/OCP1 (PCIe 5.0 x8, upgradable to x16)

## What's New

- Supports 4th Generation Intel® Xeon® Scalable Processors.
- Support for up to 4 double wide GPUs in a 2U server for intensive compute acceleration.
- Support for PCIe 5.0 for improved bandwidth and throughput.
- Support for well-balanced I/O performance across processors.
- Support for HPE DDR5 Smart Memory.

#### Platform Information Form Factor

2U rack

#### **Chassis Types**

• 4DW (double-wide GPU) chassis with one drive bay for drive cage options.

Notes: The DL380a Gen11 comes with an 8SFF x4 U.3 NVMe drive bay by default.

## System Fans

• 6 dual-rotor hot-plug fans with N+1 redundancy by default

## Standard Features

**Processors -** 2 of the following depending on model.

The 2nd digit of the processor model number "x4xx" is used to denote the processor generation (i.e. 4=4th generation Intel Scalable Series Processors)

For more information regarding Intel Xeon processors, please see the following <u>http://www.intel.com/xeon</u>. This table covers the public Intel offering only.

Intel Xeon processors					
Processor Suffix	Description	Offering			
Ρ	laaS Optimized	Optimized for high performance laaS for orchestration efficiency. Higher frequency for VM environments.			
S	Storage Workload Optimized	Designed to provide maximum inter-socket bandwidth with lower core counts and TDPs. Data Movement and Transformation Operations Offload with DSA, free up CPU cycles to enable efficient core utilization.			
V	VM Optimized	Fosters enhanced VM density, allowing to support more/larger virtual machines per host and lower power VM environment.			
Y	Speed Select	Intel® SST-PP increases base frequency when fewer cores are enabled. Allows greater flexibility, deployment options and platform longevity.			

4th Generation Intel® Xe Intel Xeon Models	CPU	Cores	L3	Power	UPI	DDR5	SGX
	Frequenc y		Cache (MB)				Enclave size
Platinum 9462 Processor <sup>4</sup>	2.7 GHz	32	75	350W	3 @ 16 GT/s	4800 MT/s	128GB
Platinum 8480+ Processor	2.0 GHz	56	105	350W	4 @ 16 GT/s	4800 MT/s	512GB
Platinum 8470 Processor	2.0 GHz	52	105	350W	4 @ 16 GT/s	4800 MT/s	512GB
Platinum 8468 Processor	2.1 GHz	48	105	350W	4 @ 16 GT/s	4800 MT/s	512GB
Platinum 8468V Processor <sup>2</sup>	2.4 GHz <sup>1,</sup> 2.1 GHz <sup>1</sup> 1.8 GHz <sup>1</sup>	48 <sup>3</sup> 48 48	97.5	330W <sup>3</sup> 300W 270W	3 @ 16 GT/s	4800 MT/s	128GB
Platinum 8460Y+ Processor	2.0 GHz 2.1 GHz 2.3 GHz	40 <sup>3</sup> 36 32	105	300W <sup>3</sup> 300W 300W	4 @ 16 GT/s	4800 MT/s	128GB
Platinum 8458P Processor <sup>2</sup>	2.7 GHz <sup>1,</sup> 3.7 GHz <sup>1</sup> 3.0 GHz <sup>1</sup>	44 <sup>3</sup> 40 32	82.5	350W <sup>3</sup> 330W 330W	3 @ 16 GT/s	4800 MT/s	512GB
Platinum 8452Y Processor	2.0 GHz <sup>3</sup> 1.9 GHz 2.1 GHz	36 <sup>3</sup> 32 24	67.5	300W <sup>3</sup> 270W 250W	4 @ 16 GT/s	4800 MT/s	128GB
Gold 6454S Processor <sup>2</sup>	2.2 GHz <sup>3</sup> 2.4 GHz 2.6 GHz	32 <sup>3</sup> 24 16	60	270W <sup>3</sup> 250W 225W	4 @ 16 GT/s	4800 MT/s	128GB

## **Standard Features**

Gold 6430 Processor	2.1 GHz	32	60	270W	3 @ 16 GT/s	4400 MT/s	128GB
Gold 6426Y Processor	2.5 GHz	16	37.5	185W	3 @ 16 GT/s	4800 MT/s	128GB
Gold 6442Y Processor	2.6 GHz	24	60	225W	3 @ 16 GT/s	4800 MT/s	128GB
Gold 6448Y Processor	2.1 GHz	32	60	225W	3 @ 16 GT/s	4800 MT/s	128GB
Gold 6434 Processor	3.7 GHz	8	22.5	195W	3 @ 16 GT/s	4800 MT/s	128GB
Gold 6444Y Processor	3.6 GHz	16	45	270W	3 @ 16 GT/s	4800 MT/s	128GB
Platinum 8462Y+ Processor	2.8 GHz	32	60	300W	3 @ 16 GT/s	4800 MT/s	128GB

Intel Xeon Models	CPU Frequenc y	Cores	L3 Cache (MB)	Power	UPI	DDR5	SGX Enclave size
Silver 4416+ Processor	2 GHz	20	37.5	165W	2 @ 16 GT/s	4000 MT/s	64GB
Gold 5418Y Processor	2 GHz	24	45	185W	3 @ 16 GT/s	4400 MT/s	128GB
Gold 5420+ Processor	2 GHz	28	52.5	205W	3 @ 16 GT/s	4400 MT/s	128GB
Gold 6438Y+ Processor	2 GHz	32	60	205W	3 @ 16 GT/s	4800 MT/s	128GB
Gold 6438M Processor	2.2 GHz	32	60	205W	3 @ 16 GT/s	4800 MT/s	128GB
Gold 6418H Processor	2.2 GHz	24	60	185W	3 @ 16 GT/s	4800 MT/s	512GB
Gold 6448H Processor	2.2 GHz	32	60	250W	3 @ 16 GT/s	4800 MT/s	512GB

#### Notes:

-<sup>1</sup>Deterministic base frequency rating only applicable to VM workloads. Other workloads may see throttling.

-<sup>2</sup>Supports Intel® Speed Select Performance Profile (SST-P), even though not being a "Y" processor.

-<sup>3</sup>Default Speed Select Performance Profile value.

-<sup>4</sup>HBM Die processor.

## Chipset

Intel C741 Chipset Notes:For more information regarding Intel® chipsets, please see the following URL: https://www.intel.com/content/www/us/en/products/chipsets/server-chipsets.html

## **On System Management Chipset**

HPE iLO 6 ASIC Read and learn more in the **iLO QuickSpecs**.

## Memory

## **Standard Features**

One of the following depending on model.

Туре	HPE DDR5 Smart Memory, Registered (RDIMM)						
DIMM Slots Available	24 DIMM slots (12 DIMM slots per processor),						
	8 channels per processor (4 channels with 2 DIMM slots and 4 channels with 1 DIMM slot)						
Maximum capacity	3.0 TB (24 x 128 GB RDIMM @4400 MT/s, 2DPC)						
(RDIMM)	2.0 TB (16 x 128 GB RDIMM @4800 MT/s, 1DPC)						

Notes: The maximum memory speed is limited by the processor selection.

## **Expansion Slots**

#### Primary Riser

Notes: Bus width indicates the number of physical electrical lanes running to the connector.

Primary Riser						
Slots #	Technology	Bus Width	<b>Connector Width</b>	Slot Form Factor	Notes	
1	N/A	N/A	N/A	N/A	N/A	
2*	PCIe 5.0	x16	x16	Full height, half length	Processor 1	
3	PCIe 5.0	x16	x16	Full height, half length	Processor 1	

**Notes:** \* Default slot 2 on the Primary Riser is empty and not available. It requires the Stacking Riser (P54305-B21) to enable x16 PCIe 5.0 in slot 2.

#### **Secondary Riser**

**Notes:** Bus Width Indicates the number of physical electrical lanes running to the connector.

Secondary Riser						
Slots #	Technology	Bus Width	<b>Connector Width</b>	Slot Form Factor	Notes	
4	N/A	N/A	N/A	N/A	N/A	
5*	PCIe 5.0	x16	x16	Full height, half length	Processor 2	
6	PCle 5.0	x16	x16	Full height, half length	Processor 2	

**Notes:** \* Default slot 5 on the Primary Riser is empty and not available. It requires the Stacking Riser (P54305-B21) to enable x16 PCIe 5.0 in slot 5.

## Graphics

#### **Integrated Video Standard**

- Video modes up to 1920 x 1200@60Hz (32 bpp)
- 16MB Video Memory

#### HPE iLO 6 on system management memory

- 32 MB Flash
- 8 Gbit DDR 3 with ECC protection

### Standard Features

### Maximum Internal Storage

Drive	Capacity	Configuration
Hot Plug SFF NVMe PCIe SSD	122.88 TB	8 x 15.36 TB
Hot Plug E3.S NVMe PCIe SSD	61.44 TB	8 x 7.68 TB

### **Power Supply**

- HPE 1600W Flex Slot Platinum Hot Plug Low Halogen Power Supply Kit Notes: 1 available in 94% efficiency.
- HPE 1800W-2200W Flex Slot Titanium Hot Plug Power Supply Kit Notes: 1 available in 96% efficiency.

HPE Flexible Slot (Flex Slot) Power Supplies share a common electrical and physical design that allows for hot plug, tool-less installation into HPE ProLiant Gen11 Performance Servers. Flex Slot power supplies are certified for high-efficiency operation and offer multiple power output options, allowing users to "right-size" a power supply for specific server configurations. This flexibility helps to reduce power waste, lower overall energy costs, and avoid "trapped" power capacity in the data center.

The standard 6-foot IEC C-13/C-14 jumper cord (A0K02A) is included with each standard AC power supply option kit. If a different power cord is required, please check the **ProLiant Power Cables** web page.

To review the power requirements for your selected system, please use the HPE Power Advisor Tool.

For information on power specifications and technical content visit <u>HPE Server power supplies</u>. European Union Erp Lot 9 Regulation

Beginning on January 1st, 2024, units sold into the European Union (EU), European Economic Area (EEA), the United Kingdom, or Switzerland must include more efficient AC power supplies: 94% for multi-output and 96% for single-output. HPE Flexible Slot power supplies are single-output, and part numbers 865438-B21, P03178-B21, and P44712-B21 are 96% efficient, thus meeting requirements.

HPE is on target to fulfil compliant systems ahead of time and will begin enforcing these requirements in advance to satisfy requests with the current power supplies by the set deadline.

#### Storage Controllers NVMe Boot Devices

HPE NS204i-u Gen11 NVMe Hot Plug Boot Optimized Storage Device
 Notes:

-Bus Width Indicates the number of physical electrical lanes running to the connector.

- -Two 480GB M.2 NVMe SSDs are included for RAID 1 OS boot.
- -Can be configured to be rear accessible or internal accessible.

### **Standard Features**

-Does not occupy PCIe slots on the DL380a Gen11 server

#### Software RAID

- Intel® Virtual RAID on CPU (Intel® VROC) Notes:
  - -Supports up to 8 direct attach NVMe bays on the DL380a Gen11 server.
  - -Intel VROC NVMe is off by default and requires licensing, see options for details.
  - -RAID support 0/1/5/10, depending on licensing options.
  - Intel VROC for HPE ProLiant Gen10 Plus is an enterprise, hybrid Software RAID solution specifically designed for NVMe SSDs connected directly to the CPU. Intel VROC is a software-based solution utilizing Intel CPU to RAID or HBA direct connected drives and supports both Intel® SFF SSDs and HPE SFF SSDs.

#### **Tri-Mode Controller**

- HPE MR416i-p Gen11 12G Controller
- HPE MR416i-o Gen11 12G Controller
- HPE SR932i-p Gen11 24G Controller

#### Interfaces

1 optional (rear)
1 standard (rear)
None standard. Choice of OCP networking card or stand-up networking card required.
1 Gb dedicated (rear)
1 standard (front)
4 (1 front, 2 rear, 1 internal)
-

## **Operating Systems and Virtualization Software Support for ProLiant Servers**

#### - See HPE Servers Support & Certification Matrices

- Microsoft Windows Server
- VMware ESXi
- Red Hat Enterprise Linux (RHEL)
- SUSE Linux Enterprise Server (SLES)
- Canonical Ubuntu

## **HPE Server UEFI**

Unified Extensible Firmware Interface (UEFI) is an industry standard that provides better manageability and more secured configuration than the legacy ROM while interacting with your server at boot time. HPE ProLiant Gen11 servers have a UEFI Class 3 implementation and support UEFI Mode only.

## Standard Features

**Notes:** The UEFI System Utilities tool is analogous to the HPE ROM-Based Setup Utility (RBSU) of legacy BIOS. For more information, please visit **http://www.hpe.com/servers/uefi**.

#### UEFI enables numerous new capabilities specific to HPE ProLiant servers such as

- Secure Boot and Secure Start enable for enhanced security
- Embedded UEFI Shell
- Operating system specific functionality
- Mass Configuration Deployment Tool using iLO RESTful API that is Redfish API Conformant
- Support for > 2.2 TB (using GPT) boot drives
- PXE boot support for IPv6 networks
- USB 3.0 Stack
- Workload Profiles for simple performance optimization

#### **UEFI Boot Mode only**

- TPM 2.0 Support
- iSCSI Software Initiator Support.
- NVMe Boot Support
- HTTP/HTTPs Boot support as a PXE alternative.
- Platform Trust Technology (PTT) can be enabled.
- Boot support for option cards that only support a UEFI option ROM

**Notes:** For UEFI Boot Mode, boot environment and OS image installations should be configured properly to support UEFI.

#### HPE GreenLake for Compute Ops Management

HPE is intelligently transforming compute management with an intuitive cloud operating experience through HPE GreenLake cloud platform to streamline and secure operations from edge-to-cloud. Automated key lifecycle tasks, for onboarding, updating, managing, and monitoring HPE servers, brings agility and greater efficiencies to wherever compute devices reside via a unified single browser-based interface. Manage single locations or multiple, distributed sites. Keep tens to thousands of servers secure with batch policy controls and automated updates.

Compute Ops Management is cloud-native software that is continually updated with new services, features, patches, and fixes. The management application resides in the HPE GreenLake cloud platform (access via <u>https://console.greenlake.hpe.com</u>) and leverages the HPE GreenLake architecture, security, and unified operations.

A 3-year subscription to HPE GreenLake for Compute Ops Management is added by default when ordering an HPE ProLiant Gen11 rack, tower, or micro server.

For more information, visit the HPE GreenLake for Compute Ops Management QuickSpecs: https://www.hpe.com/psnow/doc/a50004263enw

## **Industry Standard Compliance**

- ACPI 6.3 Compliant
- Advanced Encryption Standard (AES)
- Active Directory v1.0
- ASHRAE A3/A4

**Notes:** For additional technical, thermal details regarding ambient temperature, humidity, and feature support, please visit <a href="https://www.hpe.com/support/ASHRAEGen11">https://www.hpe.com/support/ASHRAEGen11</a>

• DMTF Systems Management Architecture for Server Hardware Command Line Protocol (SMASH CLP)

## **Standard Features**

- Energy Star
- EU Lot9 Notes:

- Beginning on January 1st, 2024, units sold into the European Union (EU), European Economic Area (EEA), the United Kingdom, or Switzerland must include more efficient AC power supplies: 94% for multi-output and 96% for single-output. HPE Flexible Slot power supplies are single-output, and part numbers 865438-B21, P03178-B21, and P44712-B21 are 96% efficient, thus meeting requirements.

- HPE is on target to fulfil compliant systems ahead of time and will begin enforcing these requirements in advance to satisfy requests with the current power supplies by the set deadline.

- Please visit: https://www.hpe.com/us/en/about/environment/msds-specs-more.html for more information regarding HPE Lot 9 conformance.
- IPMI 2.0
- Microsoft® Logo certifications
- PCIe 3.0 Compliant
- PCIe 4.0 Compliant
- PCIe 5.0 Compliant
- PXE Support
- Redfish API
- Secure Digital 4.0
- SMBIOS 3.2
- SNMP v3
- TLS 1.2
- TPM 2.0 Support
- Triple Data Encryption Standard (3DES)
- UEFI (Unified Extensible Firmware Interface Forum) 2.6
- USB 2.0 Compliant
- USB 3.0 Compliant
- VGA Port

## **Embedded Management**

## HPE Integrated Lights-Out (HPE iLO)

Monitor your servers for ongoing management, service alerting, reporting and remote management with HPE iLO.

Learn more at http://www.hpe.com/info/ilo.

## UEFI

Configure and boot your servers securely with industry standard Unified Extensible Firmware Interface (UEFI). Learn more at <u>http://www.hpe.com/servers/uefi</u>.

## Intelligent Provisioning

Hassle free server and OS provisioning for 1 or more servers with Intelligent Provisioning. Learn more at <u>http://www.hpe.com/servers/intelligentprovisioning</u>

## iLO RESTful API

iLO RESTful API is Redfish API conformance and offers simplified server management automation such as configuration and maintenance tasks based on modern industry standards. Learn more at <a href="http://www.hpe.com/info/restfulapi">http://www.hpe.com/info/restfulapi</a>

## Standard Features

## **Server Utilities**

#### **Active Health System**

The HPE Active Health System (AHS) is an essential component of the iLO management portfolio that provides continuous, proactive health monitoring of HPE servers. Learn more at <u>http://www.hpe.com/servers/ahs</u>. Active Health System Viewer

Use the Active Health System Viewer, a web-based portal, to easily read AHS logs and speed problem resolution with HPE self-repair recommendations, to learn more visit: <u>http://www.hpe.com/servers/ahsv</u>.

#### **Smart Update**

Keep your servers up to date with the HPE Smart Update solution by using Smart Update Manager (SUM) to optimize the firmware and driver updates of the Service Pack for ProLiant (SPP).

#### **iLO Amplifier Pack**

Designed for large enterprise and service provider environments with hundreds of HPE servers, the iLO Amplifier Pack is a free, downloadable open virtual application (OVA) that delivers the power to discover, inventory and update HPE servers at unmatched speed and scale. Use with an iLO Advanced License to unlock full capabilities.

#### Learn more at http://www.hpe.com/servers/iLOamplifierpack.

#### HPE iLO Mobile Application

Enables the ability to access, deploy, and manage your server anytime from anywhere from select smartphones and mobile devices. For additional information please visit: http://www.hpe.com/info/ilo/mobileapp.

#### **RESTful Interface Tool**

RESTful Interface tool (iLO REST) is a single scripting tool to provision using iLO RESTful API to discover and deploy servers at scale. Learn more at <u>http://www.hpe.com/info/resttool</u>.

#### **Scripting Tools**

Provision one to many servers using your own scripts to discover and deploy with Scripting Tool (STK) for Windows and Linux or Scripting Tools for Windows PowerShell. Learn more at http://www.hpe.com/servers/powershell.

#### **HPE OneView Standard**

HPE OneView Standard can be used for inventory, health monitoring, alerting, and reporting without additional fees. It can monitor multiple HPE server generations. The user interface is similar to the HPE OneView Advanced version, but the software-defined functionality is not available. Learn more at http://www.hpe.com/info/oneview.

#### HPE Systems Insight Manager (HPE SIM)

Ideal for environments already using HPE SIM, it allows you to monitor the health of your HPE ProLiant Servers and HPE Integrity Servers. Also provides you with basic support for non-HPE servers. HPE SIM also integrates with Smart Update Manager to provide quick and seamless firmware updates. Learn more at <a href="http://www.hpe.com/info/hpesim">http://www.hpe.com/info/hpesim</a>.

#### Security

- UEFI Secure Boot and Secure Start support
- Tamper-free updates components digitally signed and verified
- Immutable Silicon Root of Trust
- Ability to rollback firmware

### Standard Features

- FIPS 140-2 validation
- Secure erase of NAND/User data
- Common Criteria certification
- iLO Security Modes
- Granular control over iLO interfaces
- Configurable for PCI DSS compliance
- TPM (Trusted Platform Module) 2.0 option
- Advanced Encryption Standard (AES) and Triple Data Encryption Standard (3DES) on browser
- Bezel Locking Kit option
- Support for Commercial National Security Algorithms (CNSA)
- Chassis Intrusion detection option
- Secure Recovery recover critical firmware to known good state on detection of compromised firmware

### Warranty

This product is covered by a global limited warranty and supported by HPE Services and a worldwide network of Hewlett Packard Enterprise Authorized Channel Partners resellers. Hardware diagnostic support and repair is available for three years from date of purchase. Support for software and initial setup is available for 90 days from date of purchase. Enhancements to warranty services are available through HPE Pointnext operational services or customized service agreements. Hard drives have either a one year or three year warranty; refer to the specific hard drive QuickSpecs for details.

**Notes:** Server Warranty includes 3-Year Parts, 3-Year Labor, 3-Year Onsite support with next business day response. Warranty repairs may be accomplished using Customer Self Repair (CSR) parts. These parts fall into two categories: 1) Mandatory CSR parts are designed for easy replacement. A travel and labor charge will result when customers decline to replace a Mandatory CSR part; 2) Optional CSR parts are also designed for easy replacement but may involve added complexity. Customers may choose to have Hewlett Packard Enterprise replace Optional CSR parts at no charge. Additional information regarding worldwide limited warranty and technical support is available at:

#### https://www.hpe.com/us/en/search-results.html?page=1&q=servers%20warranty&autocomplete=0

**Optional Features** 

#### Server Management HPE iLO Advanced

HPE iLO Advanced licenses offer smart remote functionality without compromise, for all HPE ProLiant servers. The license includes the full integrated remote console, virtual keyboard, video, and mouse (KVM), multi-user collaboration, console record and replay, and GUI-based and scripted virtual media and virtual folders. You can also activate the enhanced security and power management functionality.

### HPE OneView Advanced

HPE OneView brings a new level of automation to infrastructure management by taking a template driven approach to provisioning, updating, and integrating compute, storage, and networking infrastructure. It provides full-featured licenses which can be purchased for managing multiple HPE server.

To learn more visit http://www.hpe.com/info/oneview.

#### **HPE InfoSight for Servers**

HPE InfoSight for Servers combines the cloud-based machine learning of InfoSight with the health and performance monitoring of Active Health System (AHS) and iLO to optimize performance and predict and prevent problems. The end result is an intelligent environment that modernizes IT operations and enhances the support experience by predicting and preventing the infrastructure issues that lead to application disruptions, wasted IT staff time, and missed business opportunities.

#### Learn more at https://www.hpe.com/servers/infosight

#### HPE Insight Cluster Management Utility (CMU)

HPE Insight Cluster Management Utility is a HyperScale management framework that includes software for the centralized provisioning, management and monitoring of nodes and infrastructure. Learn more at <a href="http://www.hpe.com/info/cmu">http://www.hpe.com/info/cmu</a>.

## One Config Simple (OCS/SCE)

SCE is a guided self-service tool to help sales and non-technical people provide customers with initial configurations in 3 to 5 minutes. You may then send the configuration on for configuration help, or use in your existing ordering processes. If you require "custom" rack configuration or configuration for products not available in SCE, please contact Hewlett Packard Enterprise Customer Business Center or an Authorized Partner for assistance. https://h22174.www2.hpe.com/SimplifiedConfig/Welcome

## **Rack and Power Infrastructure**

The story may end with servers, but it starts with the foundation that makes compute go - and business grow. We've reinvented our entire portfolio of rack and power products to make IT infrastructure more secure, more practical, and more efficient. In other words, we've created a stronger, smarter, and simpler infrastructure to help you get the most out of your IT equipment. As an industry leader, Hewlett Packard Enterprise is uniquely positioned to address the key concerns of power, cooling, cable management and system access.

HPE G2 Advanced and Enterprise Racks are perfect for the server room or today's modern data center with enhanced airflow and thermal management, flexible cable management, and a 10 year Warranty to support higher density computing.

HPE G2 PDUs offer reliable power in flexible form factors that operate at temperatures up to 60°C, include color-coded outlets and load segments and a low-profile design for optimal access to the rack and support for dense rack environments.

HPE Uninterruptible Power Systems are cost-effective power protection for any type of workload. Some UPSs include options for remote management and extended runtime modules so your critical dense data

## **Optional Features**

center is covered in power outages.

HPE KVM Solutions include a console and switches designed to work with your server and IT equipment reliably. We've got a cost-effective KVM switch for your first rack and multiple connection IP switches with remote management and security capabilities to keep your data center rack up and running. Learn more about HPE Racks, KVM, PDUs and UPSs at **HPE Rack and Power Infrastructure**.

Service and Support

## **HPE Pointnext - Service and Support**

Get the most from your HPE Products. Get the expertise you need at every step of your IT journey with <u>HPE</u> <u>Pointnext Services</u>. We help you lower your risks and overall costs using automation and methodologies that have been tested and refined by HPE experts through thousands of deployments globally. HPE Pointnext <u>Advisory</u> <u>Services</u>, focus on your business outcomes and goals, partnering with you to design your transformation and build a roadmap tuned to your unique challenges. Our <u>Professional</u> and <u>Operational Services</u> can be leveraged to speed up time-to-production, boost performance and accelerate your business. HPE Pointnext specializes in flawless and on-time implementation, on-budget execution, and creative configurations that get the most out of software and hardware alike.

## Consume IT on your terms

**HPE GreenLake** brings the cloud experience directly to your apps and data wherever they are-the edge, colocations, or your data center. It delivers cloud services for on-premises IT infrastructure specifically tailored to your most demanding workloads. With a pay-per-use, scalable, point-and-click self-service experience that is managed for you, HPE GreenLake accelerates digital transformation in a distributed, edge-to-cloud world.

- Get faster time to market
- Save on TCO, align costs to business
- Scale quickly, meet unpredictable demand
- Simplify IT operations across your data centers and clouds

#### Managed services to run your IT operations

**HPE GreenLake Management Services** provides services that monitor, operate, and optimize your infrastructure and applications, delivered consistently and globally to give you unified control and let you focus on innovation.

#### **Recommended Services**

HPE Pointnext Tech Care.

HPE Pointnext Tech Care is the new operational service experience for HPE products. Tech Care goes beyond traditional support by providing access to product specific experts, an AI driven digital experience, and general technical guidance to not only reduce risk but constantly search for ways to do things better. HPE Pointnext Tech Care has been reimagined from the ground up to support a customer-centric, AI driven, and digitally enabled customer experience to move your business forward. HPE Pointnext Tech Care is available in three response levels. Basic, which provides 9x5 business hour availability and a 2 hour response time. Essential which provides a 15 minute response time 24x7 for most enterprise level customers, and Critical which includes a 6 hour repair commitment where available and outage management response for severity 1 incidents.

#### https://www.hpe.com/services/techcare

#### HPE Pointnext Complete Care

HPE Pointnext Complete Care is a modular, edge-to-cloud IT environment service that provides a holistic approach to optimizing your entire IT environment and achieving agreed upon IT outcomes and business goals through a personalized and customer-centric experience. All delivered by an assigned team of HPE Pointnext Services experts. HPE Pointnext Complete Care provides:

- A complete coverage approach -- edge to cloud
- An assigned HPE team
- Modular and fully personalized engagement
- Enhanced Incident Management experience with priority access
- Digitally enabled and AI driven customer experience

#### https://www.hpe.com/services/completecare

### Service and Support

## **Other related Services**

#### **HPE Server Hardware Installation**

Provides for the basic hardware installation of HPE branded servers, storage devices and networking options to assist you in bringing your new hardware into operation in a timely and professional manner. https://h20195.www2.hpe.com/v2/Getdocument.aspx?docname=5981-9356enw

#### **HPE Installation and Startup Service**

Provides for the installation of your HPE hardware according to product specifications including options. The HPE service delivery technician will connect the product to a LAN as appropriate and enable remote support to allow for automatic case creation for hardware failures. Installation and start up services also include the installation of one supported operating system type (Windows® or Linux).

#### **DC for Hyperscale**

Complete Care for Hyperscale is available for Service Providers and HPC customers who use a scale out approach to computing with a high volume homogenous infrastructure and resilient architecture can take advantage of this environment support tailored to their operating model.

#### HPE Factory Express for Servers and storage

HPE Factory Express offers configuration, customization, integration, and deployment services for HPE servers and storage products. Customers can choose how their factory solutions are built, tested, integrated, shipped, and deployed.

Factory Express offers service packages for simple configuration, racking, installation, complex configuration, and design services as well as individual factory services, such as image loading, asset tagging, and custom packaging. HPE products supported through Factory Express include a wide array of servers and storage: HPE Integrity, HPE ProLiant, HPE Apollo, HPE ProLiant Server Blades, HPE BladeSystem, HPE 9000 servers as well as the MSAxxxx3PAR suite, XP, rackable tape libraries and configurable network switches.

#### **HPE Service Credits**

HPE Service Credits offers flexible services and technical skills to meet your changing IT demands. With a menu of service that is tailored to suit your needs, you get additional resources and specialist skills to help you maintain peak performance of your IT. Offered as annual credits, you can plan your budgets while proactively responding to your dynamic business.

#### **HPE Education Services**

Keep your IT staff trained making sure they have the right skills to deliver on your business outcomes. Book on a class today and learn how to get the most from your technology investment. http://www.hpe.com/ww/learn Service and Support

## **HPE Support Center**

The HPE Support Center is a personalized online support portal with access to information, tools, and experts to support HPE business products. Submit support cases online, chat with HPE experts, access support resources or collaborate with peers.

#### Learn more http://www.hpe.com/support/hpesc.

The HPE Support Center Mobile App\* allows you to resolve issues yourself or quickly connect to an agent for live support. Now, you can get access to personalized IT support anywhere, anytime.

HPE Insight Remote Support and HPE Support Center are available at no additional cost with a HPE warranty, HPE Support Service or HPE contractual support agreement.

Notes: \*HPE Support Center Mobile App is subject to local availability.

#### For more information: http://www.hpe.com/services.

**Notes:** HPE ProLiant DL380a Gen11 Server is covered under the HPE Service Contract applied to the HPE ProLiant Server. No separate HPE support services need to be purchased.

Warranty and Support Services will extend to include HPE options configured with your server or storage device. The price of support service is not impacted by configuration details. HPE sourced options that are compatible with your product will be covered under your server support at the same level of coverage allowing you to upgrade freely. Installation for HPE options is available as needed. To keep support costs low for everyone, some high value options will require additional support. Additional support is only required on select high value workload accelerators, fiber switches, InfiniBand, and UPS batteries over 12KVA. See the specific high value options that require additional support <u>here</u>.

## **Parts and Materials**

Hewlett Packard Enterprise will provide HPE-supported replacement parts and materials necessary to maintain the covered hardware product in operating condition, including parts and materials for available and recommended engineering improvements.

Parts and components that have reached their maximum supported lifetime and/or the maximum usage limitations as set forth in the manufacturer's operating manual, product QuickSpecs, or the technical product data sheet will not be provided, repaired, or replaced as part of these services.

The defective media retention service feature option applies only to Disk or eligible SSD/Flash Drives replaced by Hewlett Packard Enterprise due to malfunction.

## **Configuration Information**

## **Smart Templates from HPE**

HPE is releasing new Smart Template technology in the One Config Advanced (OCA) configurator. These Templates represent the CTO equivalents of the top-selling BTO configurations. They are intended to provide simple starting points to assist you in easily creating and customizing your desired Server solutions. HPE Servers that have Platform Templates, developed by HPE Product Managers, will have a separate tab in the HPE OCA configurator.

#### Workload Solutions Templates from HPE

The Workload Solutions Templates build on the Smart Templates technology to easily develop working configurations of the most compelling Workload Solutions. The templates complement the Reference Builds developed by HPE. Workload Solutions templates preconfigure some of the key architecture decisions and make it easier for Sellers to get started and complete a differentiated server solution for your customer's specific workload.

#### **Mainstream SKUs**

HPE launched the Mainstream SKU initiative as a market-driven approach to Demand Steering. It is a simplified portfolio of our top selling options that meet the current and future market trends. HPE has committed to provide a more predictable and faster experience for these options. Mainstream SKUs enjoy higher safety stock levels and have higher fulfilment service levels than non-Mainstream SKUs. Mainstream orders are fulfilled +30% faster than non-Mainstream orders, have fewer shortages and better recovery dates. This platform has Mainstream SKUs in the options portfolio and is eligible for the improved Mainstream experience. Mainstream SKUs are designated with a Mainstream symbol in our configurators.

#### **Mainstream Configurations**

HPE is using the new Smart Templates technology to present Mainstream configurations. All the options in a Mainstream configuration are pre-selected Mainstream SKUs to optimize the performance, predictability, and fulfilment experience. Check the Template section in our configurators for eligible Mainstream configurations.

This section lists some of the steps required to configure a Factory Integrated Model. To ensure only valid configurations are ordered, Hewlett Packard Enterprise recommends the use of an HPE approved configurator. Contact your local sales representative for information on configurable product offerings and requirements.

- Factory Integrated Models must start with a CTO Server.
- FIO indicates that this option is only available as a factory installable option.
- All Factory Integrated Models will be populated with sufficient hard drive blanks based on the number of initial hard drives ordered with the server.
- Some options may not be integrated at the factory. Contact your local sales representative for additional information.

#### Step 1: Base Configuration

## Configuration Information

	LIDE Dual jant DI 200a Candd d Dauble Wide Canfigura ta arder Canver
	HPE ProLiant DL380a Gen11 4 Double Wide Configure-to-order Server
SKU Number	P54903-B21
TAA SKU*	P54903-B21#GTA
Processor	Not included as standard
DIMM Slots	24 DIMM slots
Storage Controller	Embedded Intel VROC NVMe RAID (requires licenses for non-Intel NVMe SSDs), choice of HPE Tri-Mode controllers
PCIe	Two standard and two optional
Drive Cage	Not included as standard
Network Controller	Choice of OCP 3.0 or stand-up network adapters for primary networking selection plus additional/optional stand-up network adapters Choice of OCP 3.0 or stand-up network adapters <b>Notes:</b> No embedded networking
Fans	6 dual-rotor redundant system fans
Management	<ul> <li>HPE iLO with Intelligent Provisioning (standard), iLO Advanced and OneView (optional)</li> <li>HPE iLO Standard with Intelligent Provisioning (embedded),</li> <li>HPE OneView Standard (requires download),</li> <li>HPE iLO Advanced, HPE iLO Advanced Premium Security Edition, and HPE OneView Advanced (require licenses)</li> </ul>
USB	4 USB 3.0 (1 front, 2 rear, 1 internal) plus iLO front service port
Trusted Platform	Embedded TPM
Module (TPM)	Notes: Disabled on shipments to China

Notes:

-\*HPE offers multiple Trade Agreement Act (TAA) compliant configurations to meet the needs of US Federal Government customers. These products are either manufactured or substantially transformed in a designated country. TAA compliance is only provided when HPE options are included as part of factory integrated orders (CTO).

-All CTO servers are Energy Star 3.0 compliant.

## **Step 2: Choose Processors**

Please select two processors from below.

#### Notes:

- -DL380a Gen11 only supports dual processor configurations, not single processor configurations.
- -Mixing of 2 different processor models is NOT supported.
- -All SKUs below ship with processor only. Adequate heatsinks must be selected.
- -Processors with TDP equal to or greater than 270W require High Performance Heatsink (P51832-B21).
- -DDR5 speed is the maximum memory speed of the processor. Actual memory speed may depend on the quantity and type of DIMMs installed.
- Each processor feeds 2 x8 front NVMe connectors, supporting up to 4 drives. Sockets must be populated for NVMe connectors to be usable.

SKU
P49607-B21
P49606-B21
P49605-B21
P49631-B21

## **Configuration Information**

Intel Xeon-Platinum 8460Y+ 2.0GHz 40-core 300W Processor for HPE Intel Xeon-Platinum 8458P 2.7GHz 44-core 350W Processor for HPE Intel Xeon-Platinum 8452Y 2.0GHz 36-core 300W Processor for HPE Intel Xeon-Gold 6454S 2.2GHz 32-core 270W Processor for HPE Intel Xeon-Gold 6430 2.1GHz 32-core 270W Processor for HPE Intel Xeon-Gold 6444Y 3.6GHz 16-core 270W Processor for HPE Notes: Above processors (270W or greater) require High Performance Heatsink (P51832-	P49604-B21 P49632-B21 P49616-B21 P49654-B21 P49614-B21 P49602-B21
B21).	
Intel Xeon-Platinum 9462 2.7GHz 32-core 350W Processor for HPE	P49645-B21
Notes:	
-HBM die Brosseser (270)// er groster) require High Derfermenes Hesteink (D51822 D21)	
<ul> <li>Processor (270W or greater) require High Performance Heatsink (P51832-B21).</li> <li>Operating System support for HBM processor, see HPE Servers Support &amp;</li> </ul>	
Certification Matrices	
Intel Xeon-Gold 6426Y 2.5GHz 16-core 185W Processor for HPE	P49598-B21
Intel Xeon-Gold 6442Y 2.6GHz 24-core 225W Processor for HPE	P49599-B21
Intel Xeon-Gold 6448Y 2.1GHz 32-core 225W Processor for HPE	P49600-B21
Intel Xeon-Gold 6434 3.7GHz 8-core 195W Processor for HPE	P49601-B21
Intel Xeon-Platinum 8462Y+ 2.8GHz 32-core 300W Processor for HPE	P49603-B21
Intel Xeon-Silver 4416+ 2.0GHz 20-core 165W Processor for HPE	P49611-B21
Intel Xeon-Gold 5418Y 2.0GHz 24-core 185W Processor for HPE	P49612-B21
Intel Xeon-Gold 5420+ 2.0GHz 28-core 205W Processor for HPE	P49613-B21
Intel Xeon-Gold 6418H 2.1GHz 24-core 185W Processor for HPE	P49621-B21
Intel Xeon-Gold 6448H 2.4GHz 32-core 250W Processor for HPE	P49622-B21
Intel Xeon-Gold 6438Y+ 2.0GHz 32-core 205W Processor for HPE	P49615-B21
Intel Xeon-Gold 6438M 2.2GHz 32-core 205W Processor for HPE	P49648-B21
<b>Notes:</b> Above processors (below 270W) are defaulted to Standard Heatsink (P51833- B21). However, customer may select High Performance Heatsink (P51832-B21) instead.	

## Step 3: Choose GPUs

Please select the GPU from the options below. For new Gen11 memory population rule whitepaper and optimal memory performance guidelines, please go to:

## **HPE Memory Population Rules**

#### Notes:

Notes:

-Double Wide GPU can be selected in multiples of 2 only (i.e. Qty2 or Qty4).

-Mixing of different GPU models is not supported.

-System memory capacity is recommended to be 2x GPU memory capacity.

## Computation and Graphics Accelerators

NVIDIA H100 80GB PCIe Accelerator for HPE	R9S41C
NVIDIA L40 48GB PCIe Accelerator for HPE	S0K90C
Intel Max Series 1100 GPU for HPE	S1T66C

DA - 16913 U.S. QuickSpecs — Version 5 — 10/2/2023

Configuration Information	
<ul> <li>Supported in the front GPU cages of DL380a Gen11 4 Double Wide CTO Server (P54903-B21) only.</li> </ul>	
-Must select 2 or 4 pcs.	
-Intel Max Series 1100 is a 48GB PCIe accelerator	
-Requires one DL380a Gen11 GPU 16p FIO Pwr Cbl Kit (P59578-B21).	
NVIDIA A100 80GB PCIe Non-CEC Accelerator for HPE	R9P49C
Notes:	
<ul> <li>Supported in the front GPU cages of DL380a Gen11 4 Double Wide CTO Server (P54903-B21) only.</li> </ul>	
–Must select 2 or 4 pcs.	
<ul> <li>Requires one DL380a Gen11 GPU 8p FIO Pwr Cbl Kit (P59579-B21).</li> </ul>	
NVIDIA Ampere 2-way 2-slot Bridge for HPE	R6V66A
Notes: Select 3 pcs for every pair of H100 or A100 GPUs.	
Intel XeLink x2 Bridge	S1T67C
<b>Notes:</b> Select 1 pcs for every pair of Intel Max Series 1100 GPUs. (2 pcs if 4 GPUs selected)	
HPE ProLiant DL380a Gen11 GPU 16-pin FIO Power Cable Kit	P59578-B21
<b>Notes:</b> This GPU power cable kit is used to support up to four (4) pcs of NVIDA H100, L40, or Max Series 1100 GPU.	
HPE ProLiant DL380a Gen11 GPU 8-pin FIO Power Cable Kit	P59579-B21
<b>Notes:</b> This GPU power cable kit is used to support up to four (4) pcs of NVIDA A100.	

GPU Information

Part Number	Card	TDP	PCle Speed	Qty. Support	DL380a Gen11 Confi Intel XCC	guration Intel MCC
R9S41C	NVIDIA H100 80GB PCIe Accelerator for HPE	350W	Gen5	2 or 4	PCIe or OCP cards, QSFP28 or lower (DAC cables only): 25C	PCIe or OCP cards, QSFP28 or lower (DAC cables only): 25C
R9P49C	NVIDIA A100 80GB PCIe Non-CEC Accelerator for HPE	300W	Gen4	2 or 4	PCIe or OCP cards, QSFP28 or lower: 25C	PCIe or OCP cards, QSFP28 or lower: QuickSpec Compliant
S0K90C	NVIDIA L40 48GB PCIe Accelerator for HPE	300W	Gen4	2 or 4	PCIe or OCP cards, QSFP28 or lower: 25C	PCIe or OCP cards, QSFP28 or lower: QuickSpec Compliant
S1T66C	Intel Max Series 1100 GPU for HPE	300W	Gen5	2 or 4	PCIe or OCP cards, QSFP28 or lower: 25C	PCIe or OCP cards, QSFP28 or lower: QuickSpec Compliant

## **Step 4: Choose Memory Options**

Please select two or more memory kits from below.

For new Gen11 memory population rule whitepaper and optimal memory performance guidelines, please go to:

## **Configuration Information**

#### **HPE Memory Population Rules**

Notes:

- Quantity of memory DIMMs selected per socket must be 1, 2, 4, 6, 8, or 12. For DL380a Gen11, select 2, 4, 8, 12, 16, or 24 DIMMs.
- -Mixing of 3DS memory and non-3DS memory is not supported.
- -Rank mixing is not allowed.
- -No x4 mixing with x8 across a socket.
- -4800 MT/s memory SKUs offer a transfer rate of up to 4800 MT/s at 1 DIMM per channel and up to 4400 MT/s at 2 DIMMs per channel, depending on CPU selection. The maximum memory speed and capacity is a function of the memory type, memory configuration, and processor model.
- -HPE Server Memory compatibility for a specific server platform may vary or be limited within a server platform depending upon the specific configuration being requested. Because each server environment and requirements can vary, memory compatibility is based not only upon the server family but may also be affected by the amount and type of additional hardware options installed within a specific server configuration. For this reason, some HPE memory DIMMs may be qualified for an HPE server model or family and yet occasionally not be supported with some configurations within that server family.

#### Registered DIMMs (RDIMMs)

•	
HPE 16GB (1x16GB) Single Rank x8 DDR5-4800 CAS-40-39-39 EC8 Registered Smart Memory Kit	P43322-B21
HPE 32GB (1x32GB) Dual Rank x8 DDR5-4800 CAS-40-39-39 EC8 Registered Smart Memory Kit	P43328-B21
HPE 64GB (1x64GB) Dual Rank x4 DDR5-4800 CAS-40-39-39 EC8 Registered Smart Memory Kit	P43331-B21
HPE 96GB (1x96GB) Dual Rank x4 DDR5-4800 CAS-40-39-39 EC8 Registered Smart Memory Kit	P66675-B21
HPE 128GB (1x128GB) Quad Rank x4 DDR5-4800 CAS-46-39-39 EC8 Registered 3DS Smart Memory Kit	P43334-B21

## **Step 5: Choose Storage Options**

Please select one drive cage from below.

DL380a Gen11 supports balanced storage configuration via direct connection or dual controllers, delivering consistent high performance across two processors

Notes:

- -DL380a Gen11 CTO Servers do not include drive cages.
- -DL380a Gen11 only supports NVMe SSDs U.3, E3.S
- -Mixing of storage controllers is not supported.

## Drive Cage

#### HPE ProLiant DL380a Gen11 8SFF x4 U.3 NVMe BC Drive Cage Kit

#### Notes:

- Requires selection of Direct Attach Cable or PCIe Tri Mode (TM) Cable or OROC Tri Mode (TM) Cable
- -Supports up to 8 U.3 NVMe drives balanced across two processors.
- -Maximum quantity = 1
- Balanced direct NVMe config: Requires selection of Direct Connected Cable Kit (P55704-B21) to support 8 drives balanced across two processors.
- Balanced NVMe with type-p controllers: Requires selection of Type-p Prim TM Cbl Kit (P55706-B21) and Type-p Sec TM Cbl Kit (P56362-B21) to support 8 drives balanced across two processors via two type-p tri-mode controllers.

P54302-B21

## **Configuration Information**

<ul> <li>Balanced NVMe with OROC controllers: Requires selection of OROC Prim TM Cbl Kit (P55708-B21) and OROC Sec TM Cbl Kit (P58715-B21) to support 8 drives balanced across two processors via two OROC tri-mode controllers.</li> <li>Unbalanced NVMe with single SR932i-p controller: Requires selection of 2 Type-p Prim TM Cbl Kit (P55706-B21).</li> <li>Unbalanced NVMe with single MR416i-p controller: Requires selection of 1 Type-p Prim TM Cbl Kit (P55706-B21) to support 4 drives.</li> <li>Unbalanced NVMe with single OROC (MR416i-o or SR416i-o): Requires selection of OROC Prim TM Cbl Kit (P55708-B21) to install on OCP1 to support 4 drives.</li> </ul>	
HPE ProLiant DL380a Gen11 8EDSFF x4 NVMe Drive Cage Kit	P54304-B21
<b>Notes:</b> If this Drive Cage is selected then Direct Attach Cable must be selected and	1 04004-021
defaulted.	
HPE Tri-Mode Controllers	
Notes:	
<ul> <li>All tri-mode controllers require the selection of either the Smart Storage Battery (P01367- B21) or Smart Hybrid Capacitor (P02381-B21), which support multiple devices and are sold separately.</li> </ul>	
<ul> <li>MegaRAID tools cannot be used to script and configure SmartRAID controllers.</li> </ul>	
-No tri-mode controllers can be selected with the 8EDSFF drive cage (P54304-B21)	
<ul> <li>Mixing of storage controllers is not supported.</li> </ul>	
HPE MR416i-o Gen11 x16 Lanes 8GB Cache OCP SPDM Storage Controller	P47781-B21
Notes:	
-Maximum quantity = 2	
<ul> <li>– 1pc of MR416i-o can support up to 4 NVMe Gen4x4 with unbalanced I/O performance from one processor:</li> </ul>	
o Must select 1pc of OROC Prim TM Cbl Kit (P55708-B21).	
<ul> <li>To achieve balanced I/O performance across two processors and support up to 8 NVMe drives, select 2pcs of MR416i-o:</li> </ul>	
<ul> <li>o Must select OCP2 Upgrade Cbl Kit (P51943-B21).</li> <li>o Must select 1 pc of OROC Prim TM Cbl Kit (P55708-B21) and 1pc of OROC Sec TM Cbl Kit (P58715-B21).</li> </ul>	
-Both OCP slots will be occupied.	
HPE MR416i-p Gen11 x16 Lanes 8GB Cache PCI SPDM Plug-in Storage Controller	P47777-B21
Notes:	
-Maximum quantity = 2	
- 1pc of MR416i-p can support up to 4 NVMe Gen4x4 with unbalanced I/O performance from or	)e
processor:	
o Must select 1pc of Type-p Prim TM Cbl Kit (P55706-B21).	
-To achieve balanced I/O performance across two processors and support up to 8 NVMe drive 2pcs of MR416i-p:	es, select
o Installed on PCIe slot 2 and 5, or slot 3 and 6.	
o When installed on slot 2 and 5, 2pcs of Stacking Riser (P54305-B21) are required.	
<ul> <li>Must select 1 pc of Type-p Prim TM Cbl Kit (P55706-B21) and 1pc of Type-p Sec TM Cbl Kit (B21).</li> </ul>	(P56362-
HPE SR932i-p Gen11 x32 Lanes 8GB Wide Cache PCI SPDM Plug-in Storage Controller	P47184-B21

## **Configuration Information**

Notes:	
-Maximum quantity = 1	
– 1pc of MR416i-p can support up to 8 NVMe Gen4x4 with unbalanced I/O performance from	
one processor.	
o Must select 2 pcs of Type-p Prim TM Cbl Kit (P55706-B21).	
HPE Energy Packs	
HPE 96W Smart Storage Lithium-ion Battery with 260mm Cable Kit	P01367-B21
HPE Smart Storage Hybrid Capacitor with 260mm Cable Kit	P02381-B21
Software RAID Controllers	
Intel Virtual RAID on CPU Premium FIO Software for HPE	R7J57A
Intel Virtual RAID on CPU Standard FIO Software for HPE	S0E37A
HPE Boot Controller	
HPE NS204i-u Gen11 NVMe Hot Plug Boot Optimized Storage Device	P48183-B21
Notes:	
<ul> <li>Two 480GB M.2 NVMe SSDs are included for RAID 1 OS boot.</li> </ul>	
-Maximum quantity = 1	
- Requires either DL380a Gen11 NS204i-u Rear Enable Kit (P55710-B21) or HPE DL380a	
G11 NS204i-u Int Enable Kit (P58716-B21). – Can be configured to be rear accessible by selecting P55710-B21 for better serviceability.	
- Can be configured to be internal accessible by selecting P58716-B21 for better security.	
– Does not occupy PCIe slots.	
HPE DL380a Gen11 Storage Cables	
HPE ProLiant DL380a Gen11 Direct Connected NVMe Cable Kit	P55704-B21
Notes:	
-Qty 1 is used to support 8 NVMe drives directly from the system board to drive backplanes.	
-Supports 8SFF U.3 (P54302-B21), and 8EDSFF (P54304-B21) drive cage kits.	
<ul> <li>When this cable kit is selected, Stacking Riser Kit (P54305-B21) cannot be selected, and PCIe slot 2 and 5 will not be available.</li> </ul>	
HPE ProLiant DL380a Gen11 Type-p Controller Primary Tri-Mode Cable Kit	P55706-B21
<b>Notes:</b> Qty 1 is used to connect 8SFF U.3to tri-mode controller on Primary Riser to support 4 x4 NVMe SSDs.	
HPE ProLiant DL380a Gen11 Type-p Controller Secondary Tri-Mode Cable Kit	P56362-B21
<b>Notes:</b> Qty 1 is used to connect 8SFF U.3 to tri-mode controller on Secondary Riser to support 4 x4 NVMe SSDs.	
HPE ProLiant DL380a Gen11 OROC Primary Tri-Mode Cable Kit	P55708-B21
<b>Notes:</b> Qty 1 is used to connect 8SFF U.3 to tri-mode controller on OCP1 to support 4 x4 NVMe SSDs.	
HPE ProLiant DL380a Gen11 OROC Secondary Tri-Mode Cable Kit	P58715-B21
<b>Notes:</b> Qty 1 is used to connect 8SFF U.3 to tri-mode controller on OCP2 to support 4 x4 NVMe SSDs.	

## **Step 6: Choose Power Supplies**

Select four power supplies from below. Notes:

-DL380a Gen11 4DW CTO Server requires 4 power supplies to be selected.

### **Configuration Information**

- -Select 2 identical power supplies for power domain 1 (PSU 1 & 2).
- -Select 2 identical power supplies for power domain 2 (PSU 3 & 4).
- -Mixing of 2 different power supplies in the same power domain is not supported.
- --Prior to making a power supply selection it is highly recommended that the HPE Power Advisor is run to determine the right size power supply for your server configuration. The HPE Power Advisor is located at: http://www.hpe.com/info/hppoweradvisor.

#### **HPE Flex Slot Power Supplies**

HPE 1600W Flex Slot Platinum Hot Plug Low Halogen Power Supply Kit	P38997-B21
HPE 1800W-2200W Flex Slot Titanium Hot Plug Power Supply Kit	P44712-B21

## Step 7: Choose additional options for Factory Integration from Core and Additional Options sections below

## Core Options

Some options may not be integrated at the factory. To ensure only valid configurations are ordered, Hewlett Packard Enterprise recommends the use of an HPE approved configurator. Contact your local sales representative for additional information.

Supported Servers - CTO only. No OEM Complete list can be found here: Latest Supported S https://www.hpe.com/info/com-supported-servers	erver List:
For more information, visit the HPE GreenLake for Compute Ops Management QuickSpecs: https://www.hpe.com/psnow/doc/a50004263enw	
HPE OneView HPE OneView including 3yr 24x7 Support Flexible Quantity E-LTU HPE OneView w/o iLO including 3yr 24x7 Support Flexible Quantity E-LTU	E5Y35AAE P8B26AAE
Upgrade SKUS HPE GreenLake for Compute Ops Management Enhanced 1-year Upfront ProLiant SaaS HPE GreenLake for Compute Ops Management Enhanced 5-year Upfront ProLiant SaaS	R7A10AAE R7A12AAE
Software as a Service Management HPE GreenLake for Compute Ops Management Base SKU HPE GreenLake for Compute Ops Management Enhanced 3-year Upfront ProLiant SaaS	R7A11AAE

## **HPE I/O Expansion Options**

<b>Notes:</b> The Primary Riser with PCIe slot 3 and the Secondary Riser with PCIe slot 6 are included in the server by default.	
HPE ProLiant DL380a Gen11 Stacking Riser Kit	P54305-B21
Notes:	
<ul> <li>Qty 1 is used to enable either PCIe slot 2 or PCIe slot 5.</li> </ul>	
-Maximum quantity = 2	

## OCP 3.0 Enablement

HPE Alletra 4120 OCP1 Upgrade Cable KitP51942-B21Notes: Qty 1 is used to upgrade OCP1 from PCIe 5.0 x8 to x16.P51943-B21HPE Alletra 4120 OCP2 Upgrade Cable KitP51943-B21Notes: Qty 1 is used to enable OCP2 PCIe 5.0 x16.P51943-B21

## **HPE Optical Drives**

HPE Mobile USB DVD-RW Optical Drive

#### **HPE Solid State Drives**

For SSD selection guidance, please visit <u>https://ssd.hpe.com/</u> Read Intensive - NVMe - EDSFF - Solid State Drives 701498-B21

Core Options

C	.ore Uptions	
	HPE 1.92TB NVMe Gen5 Mainstream Performance Read Intensive E3S EC1 EDSFF CD7 SSD	P56585-B21
I	HPE 3.84TB NVMe Gen5 Mainstream Performance Read Intensive E3S EC1 EDSFF CD7	P56586-B21
I	HPE 7.68TB NVMe Gen5 Mainstream Performance Read Intensive E3S EC1 EDSFF CD7	P56587-B21
	HPE 3.84TB NVMe Gen5 High Performance Read Intensive E3S EC1 EDSFF PM1743 SSD	P57799-B21
	HPE 7.68TB NVMe Gen5 High Performance Read Intensive E3S EC1 EDSFF PM1743 SSD HPE 15.36TB NVMe Gen5 High Performance Read Intensive E3S EC1 EDSFF PM1743 SSD Notes: EDSFF drives can be selected with EDSFF Drive Cage only. Read Intensive - NVMe - SFF - Solid State Drives	P57803-B21 P57807-B21
		D50004 D04
l	HPE 15.36TB NVMe Gen4 High Performance Read Intensive SFF BC U.3 PM1733a SSD HPE 7.68TB NVMe Gen4 High Performance Read Intensive SFF BC U.3 PM1733a SSD HPE 7.68TB NVMe Gen4 Mainstream Performance Read Intensive SFF BC U.3 Static Multi Vendor SSD	P50224-B21 P50222-B21 P47847-B21
I	HPE 7.68TB NVMe Gen4 Mainstream Performance Read Intensive SFF BC U.3 Static V2 Multi Vendor SSD	P64848-B21
	HPE 3.84TB NVMe Gen4 High Performance Read Intensive SFF BC U.3 PM1733a SSD HPE 3.84TB NVMe Gen4 Mainstream Performance Read Intensive SFF BC U.3 Static Multi Vendor SSD	P50219-B21 P47846-B21
ł	HPE 3.84TB NVMe Gen4 Mainstream Performance Read Intensive SFF BC U.3 Static V2 Multi Vendor SSD	P64846-B21
	HPE 1.92TB NVMe Gen4 High Performance Read Intensive SFF BC U.3 PM1733a SSD	P50216-B21
	HPE 1.9TB NVMe Gen4 Mainstream Performance Read Intensive SFF BC U.3 Static Multi Vendor SSD	P47845-B21
	HPE 1.92TB NVMe Gen4 Mainstream Performance Read Intensive SFF BC U.3 Static V2 Multi Vendor SSD	P64844-B21
	HPE 960GB NVMe Gen4 Mainstream Performance Read Intensive SFF BC U.3 Static Multi Vendor SSD	P47844-B21
I	HPE 960GB NVMe Gen4 Mainstream Performance Read Intensive SFF BC U.3 Static V2 Multi Vendor SSD	P64842-B21
	Mixed Use - NVMe - SFF - Solid State Drives	
	HPE 6.4TB NVMe Gen4 High Performance Mixed Use SFF BC U.3 PM1735a SSD	P50233-B21
١	HPE 6.4TB NVMe Gen4 Mainstream Performance Mixed Use SFF BC U.3 Static Multi Vendor SSD	P47840-B21
	HPE 3.2TB NVMe Gen4 High Performance Mixed Use SFF BC U.3 PM1735a SSD	P50230-B21
١	HPE 6.4TB NVMe Gen4 Mainstream Performance Mixed Use SFF BC U.3 Static V2 Multi Vendor SSD	P65023-B21
١	HPE 3.2TB NVMe Gen4 Mainstream Performance Mixed Use SFF BC U.3 Static Multi Vendor SSD	P47839-B21
١	HPE 3.2TB NVMe Gen4 Mainstream Performance Mixed Use SFF BC U.3 Static V2 Multi Vendor SSD	P65015-B21
	HPE 1.6TB NVMe Gen4 High Performance Mixed Use SFF BC U.3 PM1735a SSD	P50227-B21
١	HPE 1.6TB NVMe Gen4 Mainstream Performance Mixed Use SFF BC U.3 Static Multi Vendor SSD	P47838-B21
	HPE 1.6TB NVMe Gen4 Mainstream Performance Mixed Use SFF BC U.3 Static V2 Multi Vendor SSD	P65007-B21

## Core Options

HPE 800GB NVMe Gen4 Mainstream Performance Mixed Use SFF BC U.3 Static Multi Vendor SSD	P47837-B21
HPE 800GB NVMe Gen4 Mainstream Performance Mixed Use SFF BC U.3 Static V2 Multi Vendor SSD	P64999-B21
Mixed Use - NVMe - SFF - FIPS Solid State Drives	
HPE 3.2TB NVMe Gen4 High Performance Mixed Use SFF BC Self-encrypting FIPS U.3 CM6 SSD	P41405-B21
HPE 1.6TB NVMe Gen4 High Performance Mixed Use SFF BC Self-encrypting FIPS U.3 CM6 SSD	P41404-B21
Read Intensive - NVMe - SFF - FIPS Solid State Drives	
HPE 3.84TB NVMe Gen4 High Performance Read Intensive SFF BC Self-encrypting FIPS U.3 CM6 SSD	P41403-B21
HPE 1.92TB NVMe Gen4 High Performance Read Intensive SFF BC Self-encrypting FIPS U.3 CM6 SSD	P41402-B21
Notes:	
<ul> <li>With CM6 FIPS drives: If any of the NVMe SED drive is selected then either direct NVMe config (with Direct Connected Cable Kit) or any MR series tri mode controller (MR416i-p, MR416i-o) must be selected.</li> </ul>	
<ul> <li>– iLO Advanced is required for Remote Key Management. Key is stored in remote key manager.</li> </ul>	
<ul> <li>With direct connected SED drives, TPM 2.0 (embedded in the server) is required for Local Key Management. Keys will be encrypted locally by TPM and stored locally.</li> </ul>	
-With MR controller SED drives, TPM is not required for Local Key Management as Key is stored in controller.	
Hard Drive Blank Kits	
	000007 D01

HPE Small Form Factor Hard Drive Blank Kit

666987-B21

### **HPE Networking**

The DL380a Gen11 CTO server does not come with embedded networking, hence the requirement to configure with either a PCIe or OCP networking adapter.

#### 1 Gigabit Ethernet adapters

· · · · · · · · · · · · · · · · · · ·	
Broadcom BCM5719 Ethernet 1Gb 4-port BASE-T Adapter for HPE	P51178-B21
Intel I350-T4 Ethernet 1Gb 4-port BASE-T Adapter for HPE	P21106-B21
10 Gigabit Ethernet adapters	
Broadcom BCM57416 Ethernet 10Gb 2-port BASE-T Adapter for HPE	P26253-B21
Broadcom BCM57412 Ethernet 10Gb 2-port SFP+ Adapter for HPE	P26259-B21
25 Gigabit Ethernet adapters	
Broadcom BCM57504 Ethernet 10/25Gb 4-port SFP28 Adapter for HPE	P26264-B21
Broadcom BCM57414 Ethernet 10/25Gb 2-port SFP28 Adapter for HPE	P26262-B21
Intel E810-XXVDA2 Ethernet 10/25Gb 2-port SFP28 Adapter for HPE	P08443-B21
Intel E810-XXVDA4 Ethernet 10/25Gb 4-port SFP28 Adapter for HPE	P08458-B21
Mellanox MCX631102AS-ADAT Ethernet 10/25Gb 2-port SFP28 Adapter for HPE	P42044-B21
100 Gigabit Ethernet Adapters	
Mellanox MCX623106AS-CDAT Ethernet 100Gb 2-port QSFP56 Adapter for HPE	P25960-B21
Intel E810-CQDA2 Ethernet 100Gb 2-port QSFP28 Adapter for HPE	P21112-B21
200 Gigabit Ethernet Adapters	

## Core Options

Mellanox MCX623105AS-VDAT Ethernet 200Gb 1-port QSFP56 Adapter for HPE OCP 3.0 Adapters	P10180-B21
Broadcom BCM5719 Ethernet 1Gb 4-port BASE-T OCP3 Adapter for HPE	P51181-B21
Intel I350-T4 Ethernet 1Gb 4-port BASE-T OCP3 Adapter for HPE	P08449-B21
Broadcom BCM57416 Ethernet 10Gb 2-port BASE-T OCP3 Adapter for HPE	P10097-B21
Broadcom BCM57412 Ethernet 10Gb 2-port SFP+ OCP3 Adapter for HPE	P26256-B21
Broadcom BCM57504 Ethernet 10/25Gb 4-port SFP28 OCP3 Adapter for HPE	P26269-B21
Broadcom BCM57414 Ethernet 10/25Gb 2-port SFP28 OCP3 Adapter for HPE	P10115-B21
Intel E810-XXVDA2 Ethernet 10/25Gb 2-port SFP28 OCP3 Adapter for HPE	P10106-B21
Mellanox MCX631432AS-ADAI Ethernet 10/25Gb 2-port SFP28 OCP3 Adapter for HPE	P42041-B21
Intel E810-CQDA2 Ethernet 100Gb 2-port QSFP28 OCP3 Adapter for HPE	P22767-B21
HPE InfiniBand	
HPE InfiniBand HDR100/Ethernet 100Gb 1-port QSFP56 PCIe4 x16 MCX653105A-ECAT Adapter	P23665-B21
HPE InfiniBand HDR100/Ethernet 100Gb 2-port QSFP56 PCIe4 x16 MCX653106A-ECAT Adapter	P23666-B21
HPE InfiniBand HDR/Ethernet 200Gb 1-port QSFP56 PCIe4 x16 MCX653105A-HDAT Adapter	P23664-B21
HPE InfiniBand HDR/Ethernet 200Gb 2-port QSFP56 PCIe4 x16 MCX653106A-HDAT	P31324-B21
Adapter	
HPE InfiniBand HDR/Ethernet 200Gb 1-port QSFP56 PCIe4 x16 OCP3 MCX653435A-HDAI	P31323-B21
Adapter HPE InfiniBand HDR/Ethernet 200Gb 2-port QSFP56 PCIe4 x16 OCP3 MCX653436A-HDAI	P31348-B21
Adapter	
HPE InfiniBand NDR 1-port OSFP PCIe5 x16 MCX75310AAS-NEAT Adapter	P45641-B21
HPE InfiniBand NDR200 1-port OSFP PCIe5 x16 MCX75310AAS-HEAT Adapter	P45642-B21
HPE Omni-Path	
HPE 100Gb 1-port OP101 QSFP28 x16 PCIe Gen3 with Intel Omni-Path Architecture Adapter	829335-B21
Notes: Following Message to be displayed as warning message in OCA and CLIC: "Ambient 7	Temp to be

25deg C. Please refer to Quickspecs for more details on Ambient Temperature requirements."

## Additional Options

Some options may not be integrated at the factory. To ensure only valid configurations are ordered, Hewlett Packard Enterprise recommends the use of an HPE approved configurator. Contact your local sales representative for additional information.

## **Embedded Management**

HPE iLO Common Password FIO Setting								
HPE iLO Common Password FIO Setting	P08040-B21							
Notes:								
<ul> <li>Replaces iLO default randomized password by an HPE defined common password. HPE highly recommends changing this password immediately after the initial onboarding process.</li> <li>Customers who want to choose their own custom iLO default password should use the HPE Factory Express Integration Services</li> </ul>								
HPE iLO Advanced								
HPE iLO Advanced Electronic License with 1yr Support on iLO Licensed Features	E6U59ABE							
HPE iLO Advanced 1-server License with 1yr Support on iLO Licensed Features	512485-B21							
HPE iLO Advanced Flexible Quantity License with 1yr Support on iLO Licensed Features	512486-B21							
HPE iLO Advanced AKA Tracking License with 1yr Support on iLO Licensed Features	512487-B21							
HPE iLO Advanced Electronic License with 3yr Support on iLO Licensed Features	E6U64ABE							
HPE iLO Advanced 1-server License with 3yr Support on iLO Licensed Features	BD505A							
HPE iLO Advanced Flexible Quantity License with 3yr Support on iLO Licensed Features	BD506A							
HPE iLO Advanced AKA Tracking License with 3yr Support on iLO Licensed Features								
HPE Converged Infrastructure Management Software								
HPE OneView Advanced (with HPE iLO Advanced)								
HPE OneView for ProLiant DL Server including 3yr 24x7 Support FIO Bundle Physical 1-server LTU	E5Y43A							
HPE OneView for ProLiant DL Server including 3yr 24x7 Support Bundle Track 1-server LTU	E5Y44A							
HPE OneView including 3yr 24x7 Support Physical 1-server LTU	E5Y34A							

#### **HPE Security**

can be downloaded.

HPE Gen11 2U Bezel Kit
HPE Bezel Lock Kit
Notes: Requires the bezel kit

HPE OneView including 3yr 24x7 Support Flexible Quantity E-LTU

HPE OneView w/o iLO including 3yr 24x7 Support 1-server FIO LTU

HPE OneView w/o iLO including 3yr 24x7 Support Track 1-server LTU

HPE OneView w/o iLO including 3yr 24x7 Support Flexible Quantity E-LTU

Notes: Licenses ship without media. The HPE OneView Media Kit can be ordered separately or

HPE OneView w/o iLO including 3yr 24x7 Support 1-server LTU

HPE OneView Advanced (without HPE iLO Advanced)

P50400-B21 875519-B21

E5Y35AAE

P8B31A

P8B24A

P8B25A

P8B26AAE

## Additional Options

HPE ProLiant DL385 Gen11 Intrusion Cable Kit

**Notes:** This provides a physical connection from the chassis board and hood and detects any physical intrusion into the chassis, providing security during the entire supply chain process of shipping, receiving, distribution, and operation.

## **HPE Cable Options**

HPE ProLiant DL3X5 Serial Port Enablement Kit

## **HPE Racks**

- Please see the <u>HPE Advanced Series Racks</u> QuickSpecs for information on additional racks options and rack specifications.
- Please see the <u>HPE Enterprise Series Racks QuickSpecs</u> for information on additional racks options and rack specifications.
- Please see the <u>HPE Standard Series Racks QuickSpecs</u> for information on additional racks options and rack specifications.

## **HPE Power Distribution Units (PDUs)**

- Please see the <u>HPE Basic Power Distribution Units (PDU) QuickSpecs</u> for information on these products and their specifications.
- Please see the <u>HPE Metered Power Distribution Units (PDU) QuickSpecs</u> for information on these products and their specifications. Please see the <u>HPE Intelligent Power Distribution Unit (PDU)</u> QuickSpecs for information on these products and their specifications.
- Please see the <u>HPE Metered and Switched Power Distribution Units (PDU)</u> QuickSpecs for information on these products and their specifications.

## HPE Uninterruptible Power Systems (UPS)

- To learn more, please visit the HPE Uninterruptible Power Systems (UPS) web page.
- Please see the <u>HPE Direct Flow Three Phase Uninterruptible Power System QuickSpecs</u> for information on these products and their specifications.
- Please see the <u>HPE Line Interactive Single Phase UPS QuickSpecs</u> for information on these products and their specifications.

## **HPE Rack Options**

Please see the **HPE KVM Switches web page** for information on these products and their specifications.

## HPE Rail Kits

Ball bearing rail kits contain telescoping rails which allow for in-rack serviceability.

To assist in the installation of the server into the rack an optional installation tool is available by contacting your local services representative.

Notes: Hewlett Packard Enterprise recommends that a minimum of two people are required for all Rack Server

P55713-B21

P50887-B21

## Additional Options

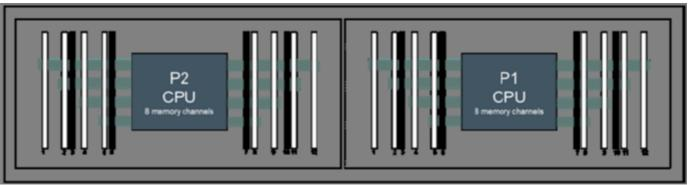
installations. Please refer to your installation instructions for proper tools and number of people to use for installation.	or any
HPE Ball Bearing Rail 8 Kit	P52345-B21
Notes: This rail kit does not include the cable management arm (P28726-B21).	
HPE Apollo 4200 Gen10 Plus Cable Management Arm	P28726-B21

## **HPE Support Services**

Installation & Start-up Services	
HPE Install ProLiant DL3xx Service	U4506E
HPE Installation and Startup DL3xx Service	U4507E
Tech Care	
HPE 3 Year Tech Care Essential DL380a Gen11 HW Service	H38YKE
HPE 3 Year Tech Care Essential wDMR DL380a Gen11 HW Service	H38YLE
HPE 5 Year Tech Care Essential DL380a Gen11 HW Service	H38ZQE
HPE 5 Year Tech Care Essential wDMR DL380a Gen11 HW Service	H38ZRE
Notes: For a full listing of support services available for this server, please visit	
http://www.hpe.com/services.	

Memory

## **Memory Population guidelines**



Front of Server HPE ProLiant DL380a Gen11

HPE ProLiant DL380a Gen11 per CPU DIMM population order												
DIMM population order												
DIMM	1	2	3	4	5	6	7	8	9	10	11	12
slot												
1 DIMM								8				
2		2						8				
DIMMs <sup>2</sup>												
4		2			5			8			11	
DIMMs <sup>2</sup>												
6 DIMMs		2		4	5			8			11	12
8	1	2		4	5			8	9		11	12
DIMMs <sup>1,</sup> 2												
12	1	2	3	4	5	6	7	8	9	10	11	12
DIMMs												

#### Notes:

- Cells without entries represent configurations not supported, and if populated, the server may result in nonoptimal memory performance or other unexpected behavior.

- -1 Support SGX (Software Guard Extensions).
- -<sup>2</sup> Support Hemi (hemisphere mode).

## **General Memory Population Rules and Guidelines:**

- Install DIMMs only if the corresponding processor is installed.
- If only one processor is installed in a two-processor system, only half of the DIMM slots are available.
- To maximize performance, it is recommended to balance the total memory capacity between all installed processors.
- When two processors are installed, balance the DIMMs across the two processors.
- White DIMM slots denote the first slot to be populated in a channel.
- Mixing of RDIMM types is not supported.
- The maximum memory speed is a function of the memory type, memory configuration, and processor model.
- The maximum memory capacity is a function of the number of DIMM slots on the platform, the largest DIMM capacity qualified on the platform, and the number and model of installed processors qualified on the platform.

#### Memory

- For details on the HPE Server Memory Options Population Rules, visit:
- https://hpe.seismic.com/Link/Content/DCjjRTHfP6C8HGFRbjWJ7B37H43d
- To realize the performance memory capabilities listed in this document, HPE DDR5 Smart Memory is required.
- For additional information, please see the HPE DDR5 Smart Memory QuickSpecs.

<b>Registered DIMM</b>	Registered DIMM (RDIMM)						
HPE SKU P/N	P43322-B21	P43328-B21	P43331-B21	P43334-B21			
SKU	HPE 16GB 1Rx8	HPE 32GB 2Rx8	HPE 64GB 2Rx4	HPE 128GB 4Rx4			
Description	PC5-4800B-R Smart	PC5-4800B-R Smart	PC5-4800B-R Smart	PC5-4800B-R 3DS			
	Kit	Kit	Kit	Smart Kit			
<b>DIMM Capacity</b>	16GB	32GB	64GB	128GB			
DIMM Rank	Single Rank (1R)	Dual Rank (2R)	Dual Rank (2R)	Quad Rank (4R)			
Voltage	1.1V	1.1V	1.1V	1.1V			
DRAM Depth [bit]	2G	2G	4G	4G			
DRAM Width [bit]	x8	x8	x4	x4			
DRAM Density	16Gb	16Gb	16Gb	16Gb			
CAS Latency	40-39-39	40-39-39	40-39-39	46-39-39			
DIMM Native	4800 MT/s	4800 MT/s	4800 MT/s	4800 MT/s			
Speed							

**Notes:** The maximum memory speed is a function of the memory type, memory configuration, and processor model.

For details on the HPE Server Memory speed, visit: https://hpe.seismic.com/Link/Content/DCjjRTHfP6C8HGFRbjWJ7B37H43d

#### DDR5 memory options part number decoder

#### Notes:

-Capacity references are rounded to the common gigabyte (GB) values.

o 16GB = 16,384 MB o 32GB = 32,768 MB o 64GB = 65,536 MB o 128GB = 131072 MB

For more information on memory, please see the Memory Quickspecs: HPE DDR5 Smart Memory

#### Memory Speed Table for HPE ProLiantDL380a Gen11

For details on the HPE Server Memory speed, please visit: https://hpe.seismic.com/Link/Content/DCjjRTHfP6C8HGFRbjWJ7B37H43d Storage



#### 4DW chassis with 8 SFF drive cage

<u> </u>	0.1	10°	6	8	8888888	[□_ <b>≋</b> 25 □ ¶ <sup>™</sup> ]
° ₀] [	0.6		æ	@		
6.45				10		DESDI

4DW chassis with 8 EDSFF drive cage

## **Technical Specifications**

## System Unit

**Dimensions** (Height x Width x Depth)

• Server

8.75 x 44.8 x 81.6 cm

3.44 x 17.64 x 32.13 in

• Package

27.3 x 60 x 106 cm 10.75 x 23.6 x 41.73 in Weight (approximate)

Server

35.96 kg (79.11 lb)<sup>1</sup>

• With Package:

48.33 kg (106.33 lb)<sup>2</sup>

Notes:

- -1 4 Double Wide chassis with 1x drive cage, 4x double-wide GPUs, 2x processors and heatsinks, 24x DIMMs, 8x SSDs, 4x power supplies, 1x NS204i-u, 2x Stacking Risers, 4x PCIe cards, 2x OCP cards, 1x storage battery.
- -<sup>2</sup> Server plus rail kit, CMA, power cords.

## Input Requirements (per power supply) Rated Line Voltage

- For 1600W (Platinum) Power Supply: 200-240 VAC
- For 1800W-2200W (Titanium) Power Supply: 200-240 VAC

#### BTU Rating Maximum

- For 1600W Power Supply: 5918 BTU/hr (at 200 VAC), 5888 BTU/hr (at 220 VAC), 5884 BTU/hr (at 240 VAC)
- For 1800W-2200W Power Supply: 6497 BTU/hr (at 200 VAC), 7230 BTU/hr (at 220 VAC), 7962 BTU/hr (at 240 VAC)

## Relative Humidity (non-condensing)

- Operating 8% to 90% - Relative humidity (Rh), 28°C maximum wet bulb temperature, non-condensing.
- Non-operating

5 to 95% relative humidity (Rh), 38.7°C (101.7°F) maximum wet bulb temperature, non-condensing.

Power Supply Output (per power supply) Rated Steady-State Power **Technical Specifications** 

- For 1600W (Platinum) Power Supply: 1600W (at 240 VAC), 1600W (at 240 VDC) for China only
- For 1800W-2200W (Titanium) Power Supply: 1800W-2200W (at 200-240 VAC), 2200W (at 240 VDC) for China only

### Maximum Peak Power

- For 1600W(Platinum) Power Supply: 1600W (at 240 VAC), 1600W (at 240 VDC) for China only
- For 1800W-2200W (Titanium) Power Supply: 1800W-2200W (at 200-240 VAC), 2200W (at 240 VDC) for China only

## **System Inlet Temperature**

### • Standard Operating Temperature

10° to 35°C (50° to 95°F) at sea level with an altitude derating of 1.0°C per every 305 m (1.8°F per every 1000 ft) above sea level to a maximum of 3050 m (10,000 ft), no direct sustained sunlight. Maximum rate of change is 20°C/hr (36°F/hr). The upper limit and rate of change may be limited by the type and number of options installed.

System performance during standard operating support may be reduced if operating with a fan fault or above 30°C (86°F).

#### • Extended Ambient Operating Temperature

For approved hardware configurations, the supported system inlet range is extended to be: 5° to 10°C (41° to 50°F) and 35° to 40°C (95° to 104°F) at sea level with an altitude derating of 1.0°C per every 175 m (1.8°F per every 574 ft) above 900 m (2953 ft) to a maximum of 3050 m (10,000 ft). The approved hardware configurations for this system are listed at the URL: https://www.hpe.com/support/ASHRAEGen11

For approved hardware configurations, the supported system inlet range is extended to be: 40° to 45°C (104° to 113°F) at sea level with an altitude derating of 1.0°C per every 125 m (1.8°F per every 410 ft) above 900 m (2953 ft) to a maximum of 3050 m (10,000 ft). The approved hardware configurations for this system are listed at the URL: https://www.hpe.com/support/ASHRAEGen11

System performance may be reduced if operating in the extended ambient operating range or with a fan fault.

## • Non-operating

-30° to 60°C (-22° to 140°F). Maximum rate of change is 20°C/hr (36°F/hr).

## Altitude

#### • Operating

3050 m (10,000 ft). This value may be limited by the type and number of options installed. Maximum allowable altitude change rate is 457 m/min (1500 ft/min).

## • Non-operating

9144 m (30,000 ft). Maximum allowable altitude change rate is 457 m/min (1500 ft/min).

## **Acoustic Noise**

## Technical Specifications

Listed are the declared mean A-Weighted sound power levels (LWA,m), declared average bystander position A-Weighted sound pressure levels (LpAm) and the statistical adder for verification, Kv, is a quantity to be added to the declared mean A-weighted sound power level, LWA,m when the product is operating in a 23°C ambient environment. Noise emissions were measured in accordance with ISO 7779 (ECMA 74) and declared in accordance with ISO 9296 (ECMA 109). The listed sound levels apply to standard shipping configurations. Additional options may result in increased sound levels. Please have your HPE representative provide information from the HPE EMESC website for further technical details regarding the configurations listed below.

Acoustic Noise	)
Idle	
LWA,m	6.3 B Entry
	6.3 B Base
	6.2 B Perf
LpAm	49 dBA Entry
	48 dBA Base
	48 dBA Perf
Kv	0.4 B Entry
	0.4 B Base
	0.4 B Perf
Operating	
LWA,m	6.9 B Entry
	7.2 B Base
	6.9 B Perf
LpAm	52 dBA Entry
	58 dBA Base
	53 dBA Perf
Kv	0.4 B Entry
	0.4 B Base
	0.4 B Perf

#### Notes:

- Acoustics levels presented here are generated by the test configuration only. Acoustics levels will vary
  depending on system configuration. Values are subject to change without notification and are for
  reference only.
- Product conformance to cited product specifications is based on sample (type) testing, evaluation, or assessment. This product or family of products is eligible to bear the appropriate compliance logos and statements.
- The Listed sound levels apply to standard shipping configurations. Additional options may result in increased sound levels.
- The declared mean A-weighted sound power level, LWA,m, is computed as the arithmetic average of the measured.
- -A-weighted sound power levels for a randomly selected sample, rounded to the nearest 0.1 B.
- The declared mean A-weighted emission sound pressure level, LpA,m, is computed as the arithmetic average of the measured A-weighted emission sound pressure levels at the bystander positions for a randomly selected sample, rounded to the nearest 1 dB.

## **Emissions Classification (EMC) - Regulatory Information**

## **Technical Specifications**

To view the regulatory information for your product, view the Safety and Compliance Information for Server, Storage, Power, Networking, and Rack Products, available at the Hewlett Packard Enterprise Support Center:

#### http://www.hpe.com/support/Safety-Compliance-EnterpriseProducts

### Environment-friendly Products and Approach End-of-life Management and Recycling

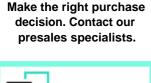
Hewlett Packard Enterprise offers **end-of-life product return, trade-in, and recycling programs**, in many geographic areas, for our products. Products returned to Hewlett Packard Enterprise will be recycled, recovered or disposed of in a responsible manner.

The EU WEEE directive (2002/95/EC) requires manufacturers to provide treatment information for each product type for use by treatment facilities. This information (product disassembly instructions) is posted on the Hewlett Packard Enterprise web site. These instructions may be used by recyclers and other WEEE treatment facilities as well as Hewlett Packard Enterprise OEM customers who integrate and re-sell Hewlett Packard Enterprise equipment.

## Summary of Changes

Date	Version History	Action	Description of Change
02-Oct-2023	Version 5	Changed	Standard Features and Configuration Information sections were updated.
05-Sep-2023	Version 4	Changed	Standard Features, Configuration Information and Core Options sections were updated.
01-May-2023	Version 3	Changed	Core Options section was updated
03-Apr-2023	Version 2	Changed	Standard Features, Configuration Information and Core Options sections were updated.
06-Mar-2023	Version 1	New	New QuickSpecs

## Copyright





© Copyright 2023 Hewlett Packard Enterprise Development LP. The information contained herein is subject to change without notice. The only warranties for Hewlett Packard Enterprise products and services are set forth in the express warranty statements accompanying such products and services. Nothing herein should be construed as constituting an additional warranty. Hewlett Packard Enterprise shall not be liable for technical or editorial errors or omissions contained herein.

Intel $\mbox{B}$  and Xeon $\mbox{B}$  are registered trademarks of Intel Corporation in the U.S. and other countries.

Microsoft®, Windows®, and Windows Server® are U.S. registered trademarks of the Microsoft group of companies.

For hard drives, 1GB = 1 billion bytes. Actual formatted capacity is less

a50004309enw - 16913 - Worldwide - V5 - 02-October-2023

